



Hua Medicine 华领医药

2021 Interim Results Presentation August 2021

Disclaimer



This document may contain statements that constitute "forward-looking statements", including, but not limited to, statements relating to the implementation of strategic initiatives, and other statements relating to our future business development and economic performance.

While these forward-looking statements represent our judgments and future expectations concerning the development of our business, a number of risks, uncertainties and other statutory requirements may render actual developments and results to differ materially from our expectations.

These factors include, but are not limited to, (1) general market, macro-economy, governmental and regulatory trends, (2) movements in local and international securities markets, currency exchange rates and interest rates, (3) competitive pressures, (4) technological developments, (5) changes in the financial position or creditworthiness of our customers, obligors and counterparts, and changes in the developments in the markets in which they operate, (6) legislative developments, (7) management changes and changes to our business group structure and (8) other key factors that may adversely affect our business and financial model.

We are not under any obligation to (and expressly disclaim any such obligations to) update or alter forward-looking statements whether as a result of new information, future events, or otherwise.

This material may not be reproduced, distributed or transmitted to any other person or incorporated in any way into another document or other material without the prior written consent of us.

This document is not:

- (a) an offer of securities for sale in Hong Kong or elsewhere; or
- (b) an invitation to enter into an agreement to acquire, dispose of, subscribe for or underwrite securities; or related to the issue of any securities.

All documents and conference contents are for institutional investors, no unauthorized audio and video recordings and may not be directly or indirectly reproduced even modified, redistributed or forwarded to any other person and may not be published in whole or in part for any purpose.

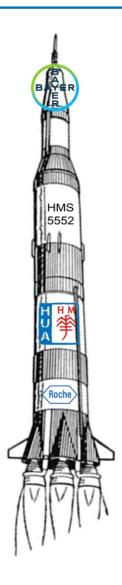


Company Overview

Hua Medicine is a clinical stage biotech company focusing on innovative solution for diabetes and neurodegeneration disease

Dorzagliatin NDA Accepted by China NMPA





- Dorzagliatin NDA was filed as a global **first in class (FIC)** glucokinase allosteric activator for Type 2 Diabetes in March 30, 2021 and accepted on April 23, 2021
 - Mono therapy for drug Naïve T2D
 - Add-on to Metformin for Metformin failed T2D
- 5 characteristics of Dorzagliatin as a Novel New Drug for T2D
 - Novel concept of treating T2D through rescuing early phase insulin secretion
 - Novel MOA of allosteric activation of glucokinase enzyme
 - Novel chemical structure with ADME advantage for DKD
 - Novel formulation for targeted organ delivery
 - Novel benefit in improving beta cell function and reduction of insulin resistance leads to clinical sustain glycemic control and remission
- CDE, CFDI, CPC and NIFDC at NMPA China are fully engaged in NDA review
- Drug manufacture by CRO-CDMO has been validated and ready for commercial launch
 - New manufacture company has been established at Lingang, Shanghai, China
- Commercial team established at Hua Medicine managing product distribution and market entry
 - Bayer Medical and Marketing Team engages for product launch readiness

Hua Medicine R&D Pipeline

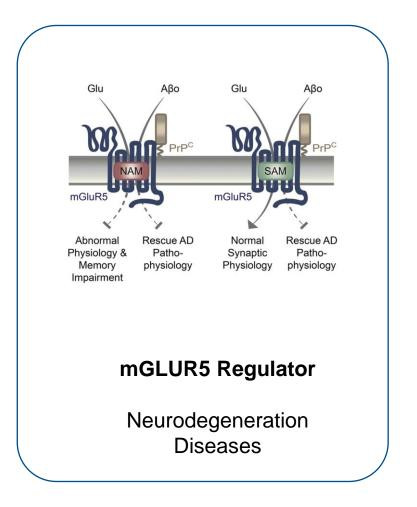


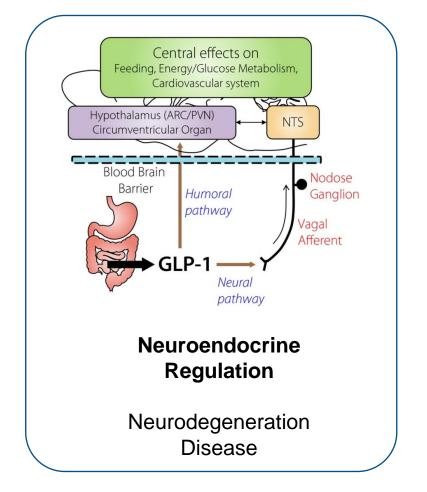
Product Name	Indication	Development phase	Pre-clinical	IND	Phase I	Phase II	Phase III	NDA
Dorzagliatin HMS5552	T2D	NDA Filed (China)						
	DKD	Phase I enabling			•			
	T1D	IND-enabling		•				
HMSFDC 6857 Dorzagliatin + Metformin	T2D	Phase I ready			→			
HMSFDC 6868 Dorzagliatin +Sitagliptin	T2D	Phase I ready			—			
	Insulin Sparing	IND-enabling						
HMSFDC 5868 Dorzagliatin +Empagliflozin	T2D CVR	Phase I ready			—			
HMSFDC 5688 Dorzagliatin +pioglitazone	NASH	IND-enabling						
HMS 5678 Dorzagliatin + GLP-1	Alzheimer Disease	IND-enabling						
HMS 6789 Dorzagliatin + Insulin	Late Stage T2D Insulin sparing	Ph III Design		•				
mGLUR5 NAM	PD-LID	Pre-clinical						
Fructose Kinase Inhibitor	Metabolic Disease	Pre-clinical						

DREAM Study topline data will be presented by Phase III Principal Investigators (Nanjing First Hospital) at the 6th China BioMed Innovation and Investment Conference to be held on September 25-27, 2021 in Suzhou, China.

New Opportunity in Neurodegeneration Disease



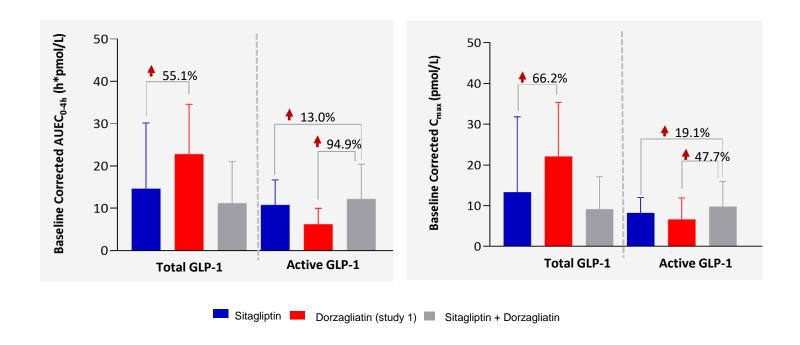




Improved GLP-1 secretion in T2D Patients (ADA Presentation)



- Dorzagliatin increased total GLP-1 secretion in T2D patients, which is greater than that of Sitagliptin.
- Increase of total GLP-1 was observed in the Dorzagliatin treatment with AUEC0-4h increase of 55.1% and Cmax increase of 66.2% compared with Sitagliptin.
- Dorzagliatin is synergistic with Sitagliptin, to increase circulating active GLP-1 in T2D patients with AUEC0-4h of 94.9% over Dorzagliatin.



The current treatment paradigm for Type 2 diabetes is unsatisfactory... and have to focus on diabetes complications



"Confounding the diabetes epidemic and high costs, therapeutic targets are not being met. There is a lack of improvement in reaching clinical targets since 2005 despite advancements in medication and technology treatment modalities. Indeed, between 2010 and 2016 improved outcomes stalled or reversed."

ADA Guideline 2020

- New recommendations are added on use of the ambulatory glucose profile (AGP) report and time in range (TIR) for assessment of glycemic management.
- New evidence and a recommendation were added on early combination therapy for Type 2 Diabetes
- SGLT-2 inhibitors or GLP-1 receptor agonists are introduced in strategy in patients with cardiovascular disease meeting A1C goals for cardiovascular benefit.

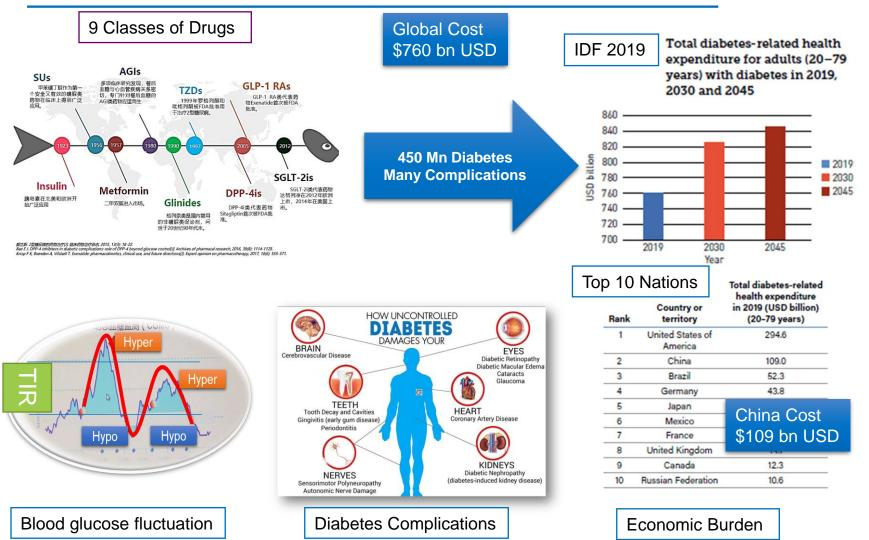
CDS Guideline 2020

- HbA1c is incorporated into the diagnostic criteria for diabetes
- Time in Range (TIR) added to blood sugar control goals
- The guideline clarifies that lifestyle intervention and metformin are the first-line treatments for hyperglycemia in patients with T2D.
- For patients with T2D with ASCVD or high risk of cardiovascular risk, GLP-1RA or SGLT2i with evidence of ASCVD benefit should be added to metformin treatment.

Source 1: Consensus Report, Diabetes Self-management Education and Support in Adults with Type 2 Diabetes, published in Diabetes Care in July 2020, the American Diabetes Association, et. al.

Global Unmet Medical Needs in Glycemic Control





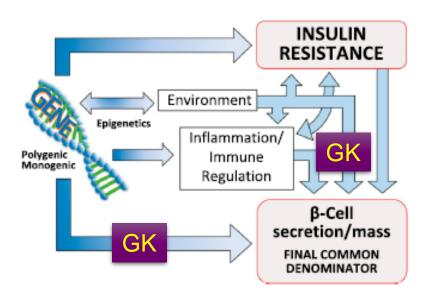
Source: Cheng YY, Chen L. Global J Obesity, Diabetes and Metabolic Syndrome 2020, 7: 018-023

Source: Foos Wang et al Value in Health Regional Issues, 2019, 18: 36-46

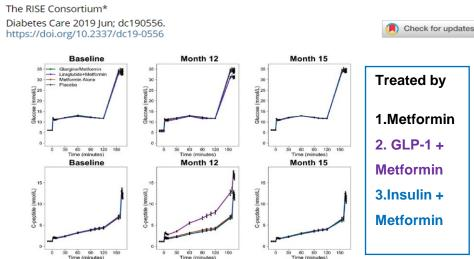
Glucokinase plays central rule in diabetes care



- The root cause of diabetes is the loss of beta cell secretion function that is regulated by genetic, epigenetic, autoimmunity and insulin resistance, and all these are associated with loss of GK function
- Metformin, GLP-1 and Insulin can not restore beta cell secretion function alone nor in combination



Lack of Durable Improvements in β -Cell Function Following Withdrawal of Pharmacological Interventions in Adults With Impaired Glucose Tolerance or Recently Diagnosed Type 2 Diabetes



Source: Stanley Schwartz Diabetes Care 2016, 39(2): 179-186 source: RISE Consortium. Diabetes Care. 2019 Sep;42(9):1742-1751.

Dorzagliatin treats the root cause of diabetes

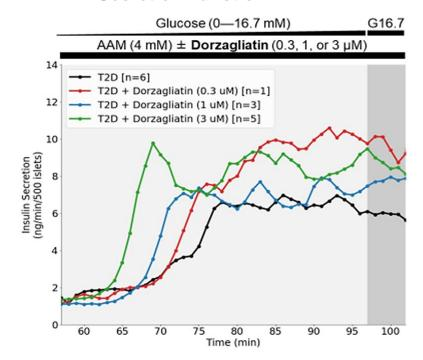


- Dorzagliatin is a novel dual acting full glucokinase allosteric activator that re-models the glucose set point and improves glucose sensitivity in type 2 diabetes patients
- Acts on: glucose sensor GK in pancreas, liver and intestine organs
- Improve glucose dependent insulin, glucagon and GLP-1 secretion in T2D patients
- Improve early insulin secretion and beta cell function to enhance 24hr glycemic range control
- Rescue the beta cell mass and hepatic GK function in animal model
- Completed 17 clinical trials including 2 pivotal Phase III trials in China and USA with excellent glycemic control with minimum hypoglycemia risk, accompanied with improve beta cell function and insulin sensitivity

Al application for Systematic Diabetes Care

- Dorzagliatin + Antidiabetics offers
- Remission + Prevention of Diabetes Complication

Dorzagliatin Improves beta Cell Secretion Function in T2D



Dorzagliatin glucose dose dependently improves GSIR

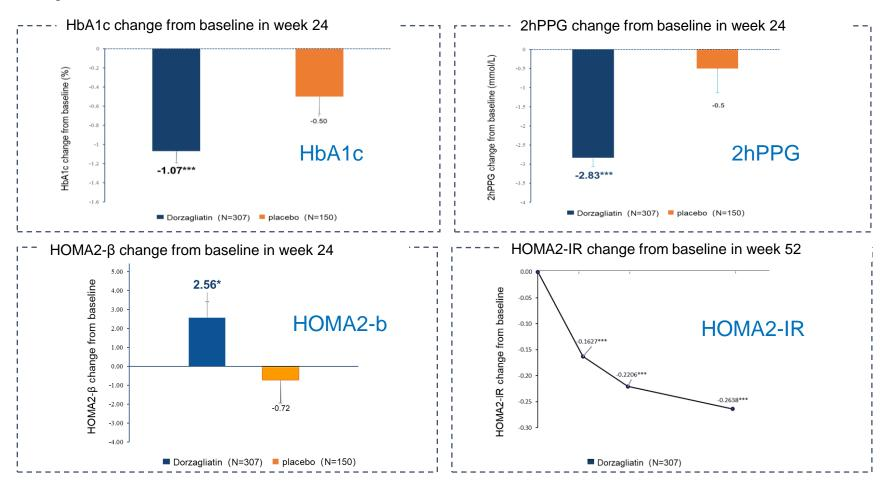
A study in islets from T2D patients

Franz Matschinsky 2021

Improved beta cell secretion leads to clinical benefit (ADA Presentation: SEED Study)



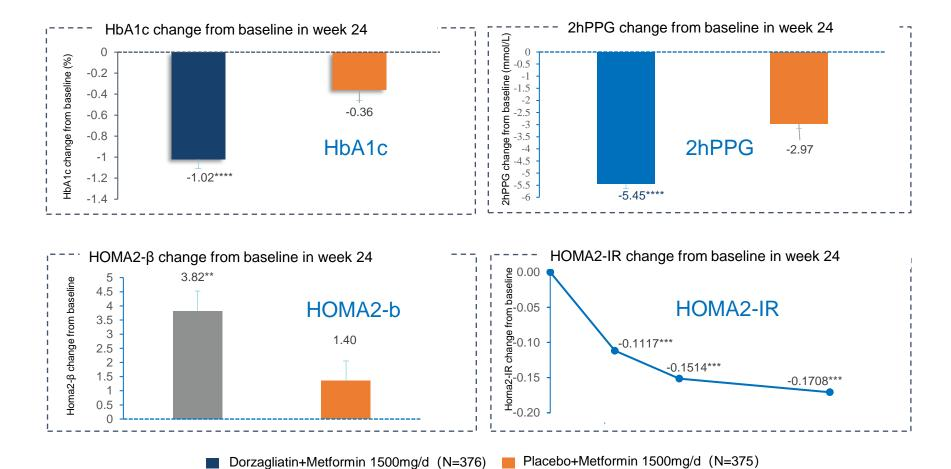
Effective glycemic control in drug naïve T2D patients Improve disease conditions



Improved beta cell secretion leads to clinical benefit (ADA Presentation: DAWN Study)



Add-on metformin therapy showed consistent benefit



Note: The bars show lower limits of 95% CIs. ****p<0.0001 vs placebo. **p<0.01 vs placebo. ***p<0.001 vs baseline.

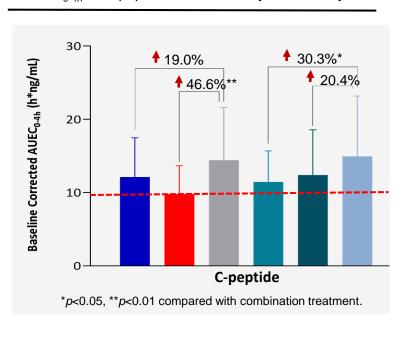
Improved beta cell secretion leads to clinical benefit (ADA Presentation)



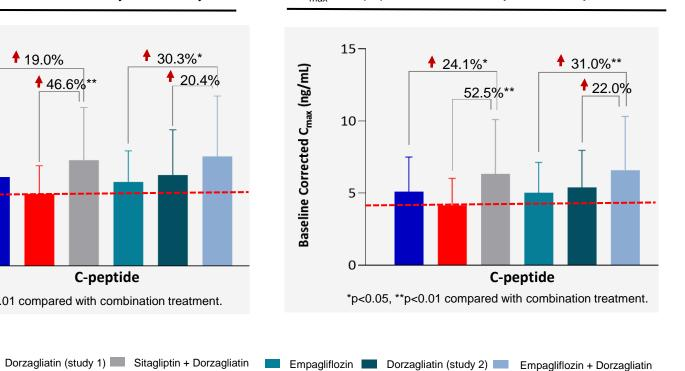
Study Results

Dorzagliatin is synergistic with Sitagliptin (DPPIV inhibitor) or Empagliflozin (SGLT2 inhibitor) in optimizing beta cell function

AUEC_{0-4h} of C-peptide between study 1 and study 2



C_{max} of C-peptide between study 1 and study 2



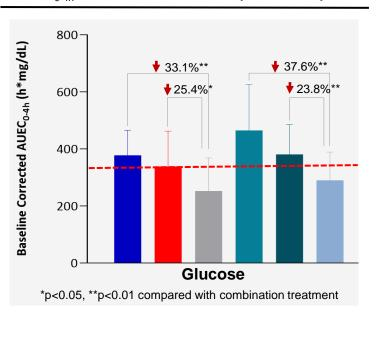
Improved beta cell secretion leads to clinical benefit (ADA Presentation)



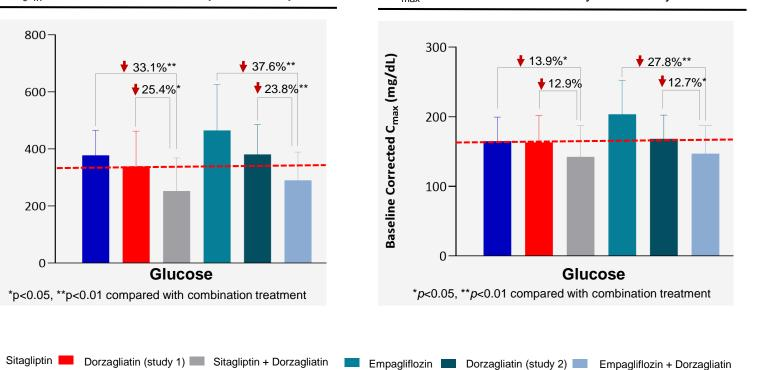
Study Results

The co-administration of dorzagliatin with Sitagliptin or Empagliflozin resulted in a significantly greater reduction of glucose than either monotherapy in the OGTT study





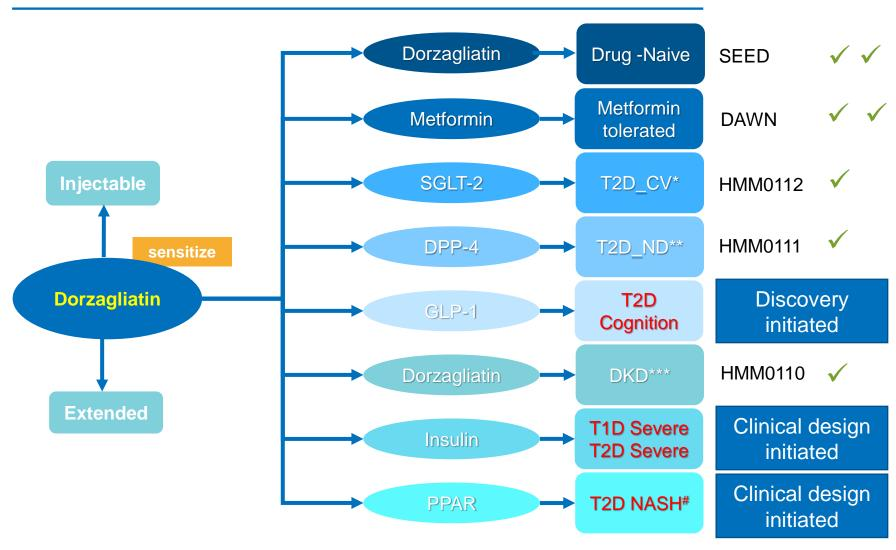
C_{max} of Glucose between study 1 and study 2



ADA 2021 117-LB

New Cornerstone Medication, New Opportunity





^{*}CV cardiovascular disease; **ND neurodegeneration disease; ***DKD diabetes kidney disease #NASH non-alcoholic steatohepatitis

Ongoing Work





Bayer Commercialization Partnership

- Continuing joint medical education, market positioning efforts
- Pricing, pharmacoeconomics, and reimbursement list analysis

Optimizing manufacturing

- Scaling up production levels
- Decreasing cost basis of dorzagliatin











New Drug Discovery

- mGlur5 NAM Neurodegeneration Diseases
- Fructokinase inhibitor metabolic syndrome

Hua is well positioned financially

- Strong balance sheet with over RMB 800 million in cash
- Additional milestones upon approval from Bayer, and expected revenue generation starting 2022



Financial Review

Financial Summary



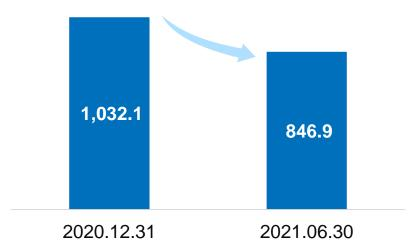
Cash Balance: RMB846.9 million of cash at 06/30/2021 vs. 1,032.1 million at 06/30/2020.

Total cash decrease of RMB185.2 million, consisted of

- Net cash used in operating activities was RMB164.3 million
- Net cash used in investing activities was RMB10.1 million
- Net cash used in financing activities was RMB5.8 million
- Net effect of exchange rate changes was RMB5.0 million

Net cash used in operation activities of RMB164.3 million mainly includes cash payment of RMB 90.9 million for the research and development activities and of RMB73.4 million for the administrative activities.

RMB' million



Financial Summary- continued



Loss before tax of RMB165.3 million in the first half of year of 2021 vs. RMB173.5 million in the first half of year of 2020

Research and development expenses of RMB98.0 million in the first half of year of 2021 vs. RMB112.3 million in the first half of year of 2020

- A decrease of RMB28.0 million for dorzagliatin clinical trials, which was primarily attributable to decreased costs associated with the last patient out of the 52-week study period of SEED/HMM0301 in March 2020 and DAWN/HMM0302 in September 2020;
- An increase of RMB2.8 million in chemical, manufacturing, and control expenses, which was primarily attributable to the chemical and process research for our fructose kinase inhibitor candidates conducted in the first half of year 2021;
- An increase of RMB3.0 million for dorzagliatin non-clinical studies, which was primarily attributable to the ISS data and analysis expense for NDA filing, FDC efficacy study of dorzagliatin with insulin/acarbose and efficacy study of dorzagliatin in animal model of T2D complicating cognitive disorder.

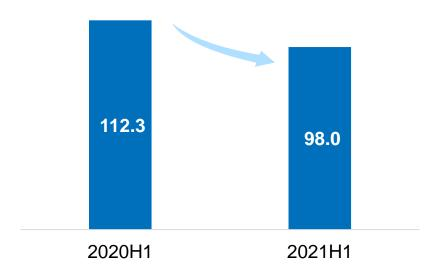
Financial Summary- continued



Research and development expenses- continued

An increase of RMB10.2 million for others, which was primarily attributable to the allocation of rental fee, depreciation and amortization expense, property costs, utility cost and other cost related to our new headquarter which came into operation at the end of year 2020.

RMB' million



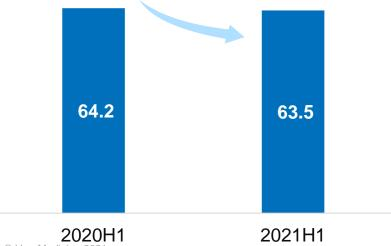
Financial Summary- continued



Administrative expenses of RMB63.5 million in the first half of year of 2021 vs. RMB64.2 million in the first half of year of 2020

- Decrease in labor costs which was attributable to the decrease of RMB4.0 million in sharebased payment under the accelerated amortization method;
- Decrease of RMB4.7 million in rental fee, which was mainly due to the allocation method renewal after moving into our new headquarter at the end of year 2020;
- Adjusted for the increase of RMB2.6 million in depreciation and amortization expense, mainly due to the decoration and additional equipment purchased for our new headquarter; increase of RMB1.3 million in meeting fee due to more meeting activities conducted compared to the six months ended June 30, 2020 which was impacted by COVID-19 and increase of RMB1.8 million in other expenses, mainly consisting of cleaning cost, utility cost, security cost, greening cost and other sundry charges related to our new headquarter which came into operation at the end of the year 2020.

RMB' million



Hua Medicine – Global First-in-Class



- Global rights to dorzagliatin composition of matter, chemical process, formulation and multiple products in FDC with OADs
- China strategic partner selected Bayer Healthcare China
- Met Primary Endpoint in both pivotal Phase III monotherapy and combination with metformin trials at 24-week period, for China regulatory approval purposes; successfully completed 52-week monotherapy trial demonstrating sustained & comparable best-in-therapeutics efficacy and safety profile at 52-weeks, submitted NDA and accepted in April 2021
- First-in-Class (GKA) drug to significantly and sustainably reduce HbA1c safely
- First Novel Concept addressing impaired glucose homeostasis the underlying cause of T2D
- Demonstrated viability in combination with DPP-4 inhibitor & SGLT-2 inhibitor
- Suitable for T2D patients with chronic kidney disease
- Massive market opportunity global T2D population is 453 mm (120 mm in China alone)
- In anticipation of dorzagliatin commercialization, subject to approval of its NDA, in addition to its CMO partnerships, Hua Medicine has also established Hua Medicine drug manufacture company at Shanghai Lingang Special Area for ensuring adequate dorzagliatin commercial supply
- RMB 846.9mn cash as of June 30, 2021




Hua Medicine 华领医药



Key Recognitions of Glucokinase

- ✓ Discovered in the 1960s by Dr. Franz Matschinsky, "Godfather of Glucokinase"
- ✓ The 1st GKA Published in Science Magazine in 2003, Roche
- Dorzagliatin completed POC in 2016, Lancet DE 2018
- Winner of Rolf Luft Award 2020




Science 2003:

Allosteric Activators of Glucokinase: Potential Role in Diabetes Therapy

"In several rodent models of type 2 diabetes mellitus, GKAs lowered blood glucose levels," improved the results of glucose tolerance tests, and increased hepatic glucose uptake. <u>These</u> findings may lead to the development of new drug therapies for diabetes."



Lancet 2018: Dailong Zhu and Li Chen
Dorzagliatin Ph II results
A New Hope for Glucokinase Activator for T2D





The size of plane, the proposed is a second of the plane of plane

Diabetes & Endocrinology

Diabetes & Control of Control

Reprint

* ② Dorzagliatin 单药治疗在中国 2 型線尿病患者中的促用,一项不同刺激、降机、双直、安慰剂对照的 II 附研究

Dorga Libergain Can Yu Liu, Janhau Ma, Xiaolin Dong
Welnoy Song, Invi Zong Gaina Wing Welnow Zhou, Gir Zhong,
Nahan Xi ai Ning Xiaofeng Xia Yangun Xi Koming Yina.

选算 動葡萄糖激酶激活剂治疗2型糖尿病的新希望? Andref J Scheen
Lamest Debeter Endoarde Hery Life Act on 1910 2010 52223 4557(18)2033

April 2
2018 - 5 - 2 M

The restricted and the state of the state of the second of the second of the state of



Rolf Luft Award 2020 awarded to Dr. Franz Matschinsky by Karolinska Institutet

For the discovery that glucokinase (GK) is the sensor controlling glucose-stimulated insulin secretion in the pancreatic β -cell. And culminating in the discovery of novel allosteric GK activators currently being assessed in phase III clinical trials.